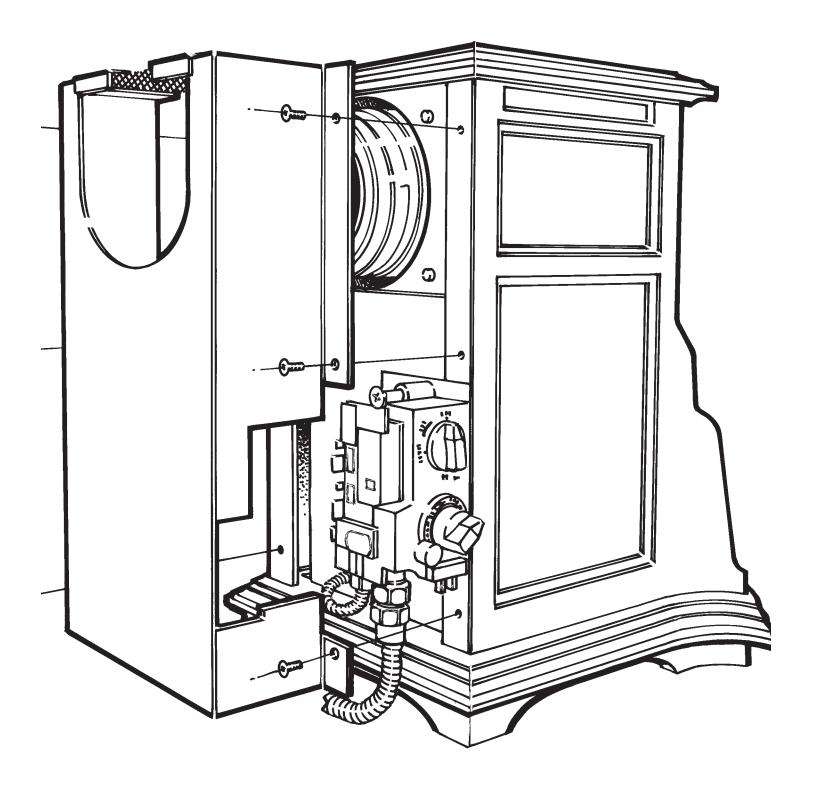
# APPENDIX A. PARTS LIST AND REAR EXPLODED VIEW DIAGRAM



## **Parts List**

G-337b

NG-Minimum Rate Screw

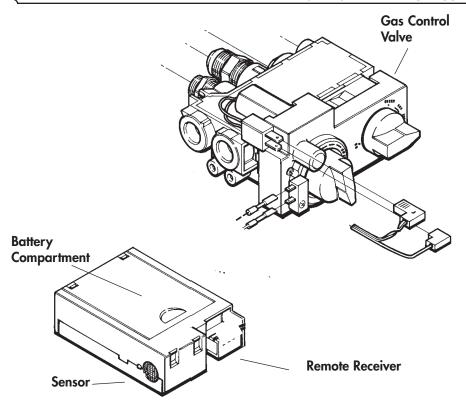
# Mini Franklin Direct Vent Fireplace WARNING: Do not use substitute materials.

STONE         GLASS           G-3077         Front Soapstone         G-315         Glass           G-3078         Front Soapstone (upper)         G-3078         Front Soapstone (lower)         G-2101         .375MX Fiberplass           G-3088         Right Side Soapstone (set)         G-2102         .187 Fiberglass Gasket           G-3088         Right Side Soapstone (set)         G-2103         .500 Fiberglass Gasket           G-3018         Base         G-2105         Fiberglass Gasket           G-301         Base         G-2105         Fiberglass Window Gasket           G-302         Left Side Wall         G-335         Pilot Assembly Gasket           G-303         Right Side Wall         G-335         Pilot Assembly Gasket           G-304         Top         ACCESSVIES           G-305         Front         G-475         Remote Control (Maxitrol) & Receiver           G-310         Pressure Relief Door         G-475         Remote Control (Maxitrol) & Receiver           G-311         Inner Sleeve Adapter         Front         Front         G-476         Connecting Cable for Remote           G-311         Inner Sleeve Adapter         Front Heat Shield         Front Heat Shield         Front Heat Shield         Front Heat Shield         Front Heat Sh	Mini Franklin Direct Vent Fireplace WARNING: Do not use substitute materials.				
G-307 Top Soapstone G-307A Front Soapstone (upper) G-307B Front Soapstone (lower) G-308A Right Side Soapstone (set) G-308B Right Side Soapstone (set) G-308B Right Side Soapstone (set) G-3102 187 Fiberglass Gasket G-2103 500 Fiberglass Gasket G-2104 Flat Fiberglass Gasket G-2105 500 Fiberglass Gasket G-2106 Fiberglass Gasket G-2107 Fiberglass Gasket G-2108 Base G-2109 Fiberglass Gasket G-2105 Fiberglass Gasket G-2102 Fiberglass Gasket G-2105 Fiberglass Gasket G-2105 Fiberglass Gasket G-2102 Fiberglass Gasket G-2105 Fiberglass Gas	STONE		GLASS		
G-307A		Top Soapstone		Glass	
G-307B		·			
G-308A Right Side Soapstone (set) G-308B Right Side Soapstone (set) G-308B Right Side Soapstone (set) G-2102 .187 Fiberglass Gasket G-2103 .500 Fiberglass Gasket G-2104 Flat Fiberglass Gasket Flat Fiberglass Gasket G-2105 Fiberglass Window Gasket G-301 Base G-2105 Fiberglass Window Gasket G-302 Left Side Wall G-303 Right Side Wall G-304 Top ACCESSORIES G-305 Front G-475 Remote Control (Maxitrol) & Receiver G-476 Connecting Cable for Remote  SHEET METAL G-306 Firebox G-310 Pressure Relief Door G-312 Control Valve Mounting Plate G-313 Outer DV Flue Adapter G-314 Inner Sleeve Adapter G-315 Top Stone Retainer G-316 Window Frame G-317 Top Stone Retainer G-318 Top Heat Shield G-319 Left Inner Side Shield G-319 Left Inner Side Shield G-319 Under Front Stone Retainer G-320 Outer Side Heat Shield G-321 Under Front Stone Retainer G-322 Under Front Heat Shield G-323 Over Front Heat Shield G-324 Rear Panel with Grille G-334 Bottom Heat Shield  MISCELLANEOUS G-272/273 Pilot Assembly G-20d/e/f G-325 Venturi Tube G-326 Manifold Tube G-327 Flex Line w/ Coupler To order parts, or for		,	<b>GASKET</b>		
G-308B		. , ,		.375MX Fiberplass	
CAST IRON G-2103		. , ,		· · · · · · · · · · · · · · · · · · ·	
CAST IRONG-2104Flat Fiberglass GasketG-301BaseG-2105Fiberglass Window GasketG-302Left Side WallG-335Pilot Assembly GasketG-303Right Side WallG-305Pilot Assembly GasketG-304TopACCESSURIESG-305FrontG-475Remote Control (Maxitrol) & Receiver G-476SHEET METALG-306FireboxG-310Pressure Relief DoorG-476Connecting Cable for RemoteG-311Pressure Relief DoorG-476Connecting Cable for RemoteG-312Control Valve Mounting PlateG-314Inner Sleeve AdapterG-314Inner Sleeve AdapterG-314Inner Sleeve AdapterG-316Window FrameG-317Top Stone RetainerG-318Top Heat ShieldG-319LLeft Inner Side ShieldG-319LLeft Inner Side ShieldG-320Outer Side Heat ShieldG-321Under Front Heat ShieldG-321Under Front Heat ShieldG-322Under Front Heat ShieldG-324Rear Panel with GrilleG-334Bottom Heat ShieldMISCELLANEOUSG-272/273 Pilot AssemblyG-20d/e/fCap OrificeG-325Venturi TubeG-326Manifold TubeG-330Flex Line w/ CouplerTo order parts, or for	0 0002	. ug o.uo ooupotoo (oot)			
G-301 Base G-302 Left Side Wall G-303 Right Side Wall G-304 Top G-305 Front  G-475 Remote Control (Maxitrol) & Receiver G-476 Connecting Cable for Remote  SHEET METAL G-306 Firebox G-310 Pressure Relief Door G-312 Control Valve Mounting Plate G-313 Outer DV Flue Adapter G-314 Vindow Frame G-315 Top Stone Retainer G-317 Top Stone Retainer G-318 Top Heat Shield G-319 Right Inner Side Shield G-319 Under Front Stone Retainer G-310 Under Front Heat Shield G-320 Outer Side Heat Shield G-321 Under Front Heat Shield G-321 Under Front Heat Shield G-322 Ventront Heat Shield G-324 Rear Panel with Grille G-334 Bottom Heat Shield G-325 Venturi Tube G-325 Venturi Tube G-326 Manifold Tube G-330 Flex Line w/ Coupler  To order parts, or for	CAST IRON				
G-302 Left Side Wall G-303 Right Side Wall G-304 Top G-305 Front G-305 Front G-476 Remote Control (Maxitrol) & Receiver G-476 Connecting Cable for Remote  SHEET METAL G-306 Firebox G-310 Pressure Relief Door G-312 Control Valve Mounting Plate G-313 Outer DV Flue Adapter G-314 Inner Sleeve Adapter G-316 Window Frame G-316 Window Frame G-317 Top Stone Retainer G-318 Top Heat Shield G-319 Left Inner Side Shield G-319 Right Inner Side Shield G-320 Outer Side Heat Shield G-321 Under Front Heat Shield G-322 Under Front Heat Shield G-323 Over Front Heat Shield G-324 Rear Panel with Grille G-334 Bottom Heat Shield G-335 Sottom Heat Shield G-326 Cap Orifice G-327 Venturi Tube G-327 Venturi Tube G-328 Manifold Tube G-330 Flex Line w/ Coupler  To order parts, or for				•	
G-303		Left Side Wall		· ·	
G-304				,	
G-305 Front G-475 Remote Control (Maxitrol) & Receiver G-476 Connecting Cable for Remote SHEET METAL G-306 Firebox G-310 Pressure Relief Door G-312 Control Valve Mounting Plate G-313 Outer DV Flue Adapter G-314 Inner Sleeve Adapter G-315 Window Frame G-316 Window Frame G-317 Top Stone Retainer G-318 Top Heat Shield G-319L Left Inner Side Shield G-319L Right Inner Side Shield G-319L Valve Front Stone Retainer G-320 Outer Side Heat Shield G-321 Under Front Stone Retainer G-322 Under Front Heat Shield G-323 Over Front Heat Shield G-324 Rear Panel with Grille G-334 Bottom Heat Shield G-325 Venturi Tube G-326 Manifold Tube G-327 Venturi Tube G-328 Manifold Tube G-330 Flex Line w/ Coupler To order parts, or for		•	ACCESSO	ORIES	
SHEET METAL G-306 Firebox G-310 Pressure Relief Door G-312 Control Valve Mounting Plate G-313 Outer DV Flue Adapter G-314 Inner Sleeve Adapter G-316 Window Frame G-317 Top Stone Retainer G-318 Top Heat Shield G-319L Left Inner Side Shield G-319L Right Inner Side Shield G-319L Outer Side Heat Shield G-320 Outer Side Heat Shield G-321 Under Front Stone Retainer G-322 Under Front Heat Shield G-323 Over Front Heat Shield G-324 Rear Panel with Grille G-334 Bottom Heat Shield MISCELLANEOUS G-272/273 Pilot Assembly G-20d/e/f Cap Orifice G-325 Venturi Tube G-326 Manifold Tube G-330 Flex Line w/ Coupler To order parts, or for		•			
SHEET METAL G-306 Firebox G-310 Pressure Relief Door G-312 Control Valve Mounting Plate G-313 Outer DV Flue Adapter G-314 Inner Sleeve Adapter G-316 Window Frame G-317 Top Stone Retainer G-318 Top Heat Shield G-319L Left Inner Side Shield G-319L Right Inner Side Shield G-320 Outer Side Heat Shield G-321 Under Front Stone Retainer G-322 Under Front Heat Shield G-323 Over Front Heat Shield G-324 Rear Panel with Grille G-325 Responsible Mount of the Window Frame G-326 G-272/273 Pilot Assembly G-20d/e/f Cap Orifice G-327 Venturi Tube G-330 Flex Line w/ Coupler To order parts, or for					
G-306 Firebox G-310 Pressure Relief Door G-312 Control Valve Mounting Plate G-313 Outer DV Flue Adapter G-314 Inner Sleeve Adapter G-316 Window Frame G-317 Top Stone Retainer G-318 Top Heat Shield G-319L Left Inner Side Shield G-319R Right Inner Side Shield G-320 Outer Side Heat Shield G-321 Under Front Stone Retainer G-322 Under Front Heat Shield G-323 Over Front Heat Shield G-324 Rear Panel with Grille G-334 Bottom Heat Shield  MISCELLANEOUS G-272/273 Pilot Assembly G-20d/e/f Cap Orifice G-325 Venturi Tube G-330 Flex Line w/ Coupler To order parts, or for	SHEET M	ETAL		2 3	
G-310 Pressure Relief Door G-312 Control Valve Mounting Plate G-313 Outer DV Flue Adapter G-314 Inner Sleeve Adapter G-316 Window Frame G-317 Top Stone Retainer G-318 Top Heat Shield G-319L Left Inner Side Shield G-319L Left Inner Side Shield G-319R Right Inner Side Shield G-320 Outer Side Heat Shield G-321 Under Front Stone Retainer G-322 Under Front Heat Shield G-323 Over Front Heat Shield G-324 Rear Panel with Grille G-334 Bottom Heat Shield  MISCELLANEOUS G-272/273 Pilot Assembly G-20d/e/f Cap Orifice G-325 Venturi Tube G-330 Flex Line w/ Coupler  To order parts, or for					
G-312 Control Valve Mounting Plate G-313 Outer DV Flue Adapter G-314 Inner Sleeve Adapter G-316 Window Frame G-317 Top Stone Retainer G-318 Top Heat Shield G-319L Left Inner Side Shield G-319R Right Inner Side Shield G-319R Right Inner Side Shield G-320 Outer Side Heat Shield G-321 Under Front Stone Retainer G-322 Under Front Heat Shield G-323 Over Front Heat Shield G-324 Rear Panel with Grille G-334 Bottom Heat Shield  MISCELLANEOUS G-272/273 Pilot Assembly G-20d/e/f Cap Orifice G-325 Venturi Tube G-326 Manifold Tube G-330 Flex Line w/ Coupler  To order parts, or for					
G-313 Outer DV Flue Adapter G-314 Inner Sleeve Adapter G-316 Window Frame G-317 Top Stone Retainer G-318 Top Heat Shield G-319L Left Inner Side Shield G-319R Right Inner Side Shield G-320 Outer Side Heat Shield G-321 Under Front Stone Retainer G-322 Under Front Heat Shield G-323 Over Front Heat Shield G-324 Rear Panel with Grille G-334 Bottom Heat Shield  MISCELLANEOUS G-272/273 Pilot Assembly G-20d/e/f Cap Orifice G-325 Venturi Tube G-330 Flex Line w/ Coupler  To order parts, or for					
G-314 Inner Sleeve Adapter G-316 Window Frame G-317 Top Stone Retainer G-318 Top Heat Shield G-319L Left Inner Side Shield G-319R Right Inner Side Shield G-320 Outer Side Heat Shield G-321 Under Front Stone Retainer G-322 Under Front Heat Shield G-323 Over Front Heat Shield G-324 Rear Panel with Grille G-334 Bottom Heat Shield  MISCELLANEOUS G-272/273 Pilot Assembly G-20d/e/f Cap Orifice G-325 Venturi Tube G-330 Flex Line w/ Coupler  To order parts, or for					
G-316 Window Frame G-317 Top Stone Retainer G-318 Top Heat Shield G-319L Left Inner Side Shield G-319R Right Inner Side Shield G-320 Outer Side Heat Shield G-321 Under Front Stone Retainer G-322 Under Front Heat Shield G-323 Over Front Heat Shield G-324 Rear Panel with Grille G-334 Bottom Heat Shield  MISCELLANEOUS G-272/273 Pilot Assembly G-20d/e/f Cap Orifice G-325 Venturi Tube G-330 Flex Line w/ Coupler  To order parts, or for		·			
G-317 Top Stone Retainer G-318 Top Heat Shield G-319L Left Inner Side Shield G-319R Right Inner Side Shield G-320 Outer Side Heat Shield G-321 Under Front Stone Retainer G-322 Under Front Heat Shield G-323 Over Front Heat Shield G-324 Rear Panel with Grille G-334 Bottom Heat Shield  MISCELLANEOUS G-272/273 Pilot Assembly G-20d/e/f Cap Orifice G-325 Venturi Tube G-326 Manifold Tube G-330 Flex Line w/ Coupler  To order parts, or for		·			
G-318 Top Heat Shield G-319L Left Inner Side Shield G-319R Right Inner Side Shield G-320 Outer Side Heat Shield G-321 Under Front Stone Retainer G-322 Under Front Heat Shield G-323 Over Front Heat Shield G-324 Rear Panel with Grille G-334 Bottom Heat Shield  MISCELLANEOUS G-272/273 Pilot Assembly G-20d/e/f Cap Orifice G-325 Venturi Tube G-326 Manifold Tube G-330 Flex Line w/ Coupler  To order parts, or for					
G-319L Left Inner Side Shield G-319R Right Inner Side Shield G-320 Outer Side Heat Shield G-321 Under Front Stone Retainer G-322 Under Front Heat Shield G-323 Over Front Heat Shield G-324 Rear Panel with Grille G-334 Bottom Heat Shield  MISCELLANEOUS G-272/273 Pilot Assembly G-20d/e/f Cap Orifice G-325 Venturi Tube G-326 Manifold Tube G-330 Flex Line w/ Coupler  To order parts, or for		·			
G-319R Right Inner Side Shield G-320 Outer Side Heat Shield G-321 Under Front Stone Retainer G-322 Under Front Heat Shield G-323 Over Front Heat Shield G-324 Rear Panel with Grille G-334 Bottom Heat Shield  MISCELLANEOUS G-272/273 Pilot Assembly G-20d/e/f Cap Orifice G-325 Venturi Tube G-326 Manifold Tube G-330 Flex Line w/ Coupler  To order parts, or for		•			
G-320 Outer Side Heat Shield G-321 Under Front Stone Retainer G-322 Under Front Heat Shield G-323 Over Front Heat Shield G-324 Rear Panel with Grille G-334 Bottom Heat Shield  MISCELLANEOUS G-272/273 Pilot Assembly G-20d/e/f Cap Orifice G-325 Venturi Tube G-326 Manifold Tube G-330 Flex Line w/ Coupler  To order parts, or for					
G-321 Under Front Stone Retainer G-322 Under Front Heat Shield G-323 Over Front Heat Shield G-324 Rear Panel with Grille G-334 Bottom Heat Shield  MISCELLANEOUS G-272/273 Pilot Assembly G-20d/e/f Cap Orifice G-325 Venturi Tube G-326 Manifold Tube G-330 Flex Line w/ Coupler  To order parts, or for	G-320	•			
G-322 Under Front Heat Shield G-323 Over Front Heat Shield G-324 Rear Panel with Grille G-334 Bottom Heat Shield  MISCELLANEOUS G-272/273 Pilot Assembly G-20d/e/f Cap Orifice G-325 Venturi Tube G-326 Manifold Tube G-330 Flex Line w/ Coupler  To order parts, or for		Under Front Stone Retainer			
G-323 Over Front Heat Shield G-324 Rear Panel with Grille G-334 Bottom Heat Shield  MISCELLANEOUS G-272/273 Pilot Assembly G-20d/e/f Cap Orifice G-325 Venturi Tube G-326 Manifold Tube G-330 Flex Line w/ Coupler  To order parts, or for		Under Front Heat Shield			
G-324 Rear Panel with Grille G-334 Bottom Heat Shield  MISCELLANEOUS G-272/273 Pilot Assembly G-20d/e/f Cap Orifice G-325 Venturi Tube G-326 Manifold Tube G-330 Flex Line w/ Coupler  To order parts, or for	G-323	Over Front Heat Shield			
MISCELLANEOUS G-272/273 Pilot Assembly G-20d/e/f Cap Orifice G-325 Venturi Tube G-326 Manifold Tube G-330 Flex Line w/ Coupler To order parts, or for	G-324				
MISCELLANEOUS G-272/273 Pilot Assembly G-20d/e/f Cap Orifice G-325 Venturi Tube G-326 Manifold Tube G-330 Flex Line w/ Coupler To order parts, or for	G-334	Bottom Heat Shield			
G-272/273 Pilot Assembly G-20d/e/f Cap Orifice G-325 Venturi Tube G-326 Manifold Tube G-330 Flex Line w/ Coupler To order parts, or for					
G-20d/e/f Cap Orifice G-325 Venturi Tube G-326 Manifold Tube G-330 Flex Line w/ Coupler To order parts, or for	<u>MISCELLANEOUS</u>				
G-325 Venturi Tube G-326 Manifold Tube G-330 Flex Line w/ Coupler To order parts, or for	G-272/273 Pilot Assembly				
G-326 Manifold Tube G-330 Flex Line w/ Coupler To order parts, or for	G-20d/e/f	Cap Orifice			
G-330 Flex Line w/ Coupler To order parts, or for	G-325	Venturi Tube			
	G-326	Manifold Tube			
	G-330	Flex Line w/ Coupler	To order p	arts, or for	
	G-331	•			
G-332a Ember Bed service, please contact:	G-332a	Ember Bed	service, pl	ease contact:	
G-332b Logset	G-332b	Logset	**** 1 . 1		
G-333 Maxitrol Valve w/ 4 port option Woodstock Soapstone Company, Inc.		<del>-</del>			
G-336 Aluminum Port Plugs/Caps 66 Airpark Road West Lebanon, NH 03784	G-336	· · · · · · · · · · · · · · · · · · ·			
G-337a LP-Minimum Rate Screw	G-337a	LP-Minimum Rate Screw	West Leva	mon, 1411 03/07	

Tel: 800-866-4344 Fax: 603-298-5958

-32

#### APPENDIX B. WIRING DIAGRAM - REMOTE CONTROL UNIT



### INSTALLATION INSTRUCTIONS FOR OPTIONAL REMOTE CONTROL RECEIVER

If you choose the optional remote control unit, installation is as easy as connecting the remote receiver and installing batteries in the transmitter and receiver.

#### Note: Removal of front casting will make installation easier.

Connecting the Remote Receiver:

The remote control unit consists of two components: A) the remote transmitter (requires one 9V battery); B) the remote receiver (requires four AA batteries). Connection to the stove is made with a wiring harness also included.

- 1.) Locate the wiring harness and the two "L" shaped blade connectors. Connect the larger "L" shaped connector to the larger male blade connector on the control valve as shown above. Connect the smaller "L" shaped connector to the smaller male blade connector just below the larger one.
- 2.) The two smaller female connectors on the wiring harness correspond to the two male connectors located on the left side of the control valve next to the left flame adjustment knob. Firmly attach the connectors on the wiring harness to the control valve. It makes no difference which is on top.
- 3.) Connect the wiring harness to the receiver. The wiring harness used to connect the receiver has a large plastic plug on one end, and four smaller connectors at the other. With the sensor opening facing toward you at the

- right end of the receiver, slide the large plastic plug (wire side pointing up) firmly over the green tab on the right side of the receiver. Note: Plug will fit securely in only one position.
- 4.) Install required batteries after all wire connections have been made. The 9V battery for the transmitter is placed under the sliding cover on the back. There is also a battery compartment under the sliding cover on the receiver for the four AA batteries. Alkaline batteries are recommended.
- 5.) Test your remote. The green LED on the receiver should light when a signal is received from the transmitter. Try pressing the large flame adjustment buttons on the transmitter. The left flame adjustment knob on the control valve should turn up or down as the buttons are pressed.

If the LED does not light or the flame adjustment knob does not turn when buttons are pressed check all connections and/or battery strength. The receiver sensor opening must be able to receive sound waves, be sure it is not obstructed.

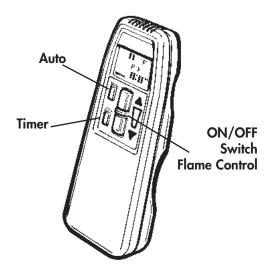


Illustration 18.2 Use the large buttons to turn the main burner ON or OFF and control flame height.

Illustration 18.3 Remember that both the remote control and the remote receiver need batteries!

